ADBPL 0.40.3

Progressive Cavity Pump for Metering & Dosing

Features

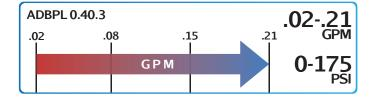
- * Accurate Flow
- * Close Coupled
- * No Pulsation
- * No Check Valves
- * Fits in Small Spaces
- * Handles High Discharge Pressures

Pump Description

The ADBPL 0.40.3 pump is an accurate progressive cavity metering pump that is an ideal solution for additive metering in lubricant oil blending. The ADBPL's close-coupled design enables you to have a more compact pump package where space is at a premium. It also eliminates the need for a baseplate coupling, coupling alignment, and coupling guard. All ADBPL pumps come in three stage designs to handle discharge pressures up to 175 PSI.

ADBPL pumps are available in cast iron and more popular 316 Stainless Steel materials of all wetted parts and are ready to ship same-day from our facility. A wide variety of motors and controls are available for the ADBPL from Liberty Process Equipment to meet your exact control needs and budget. All ADBPL pumps have a 3/4" NPT female connections. Discharge connections for the ADBPL 0.40.3 are 3/4" NPT Female.

Liberty Process can offer a drive and control option to meet your needs and budget. From a single fixed spaced rotor in AC or DC to a single hand dial to vary the speed to a remote control PLC, Liberty Process Equipment has your low-flow pumping solutions ready to ship same day. Contact us today for a quote and see the difference the ADBPL series can make in your low-flow pumping applications.



Curves

ADBPL 0.40.3



Please Click the Icon

Materials

Rotor: Chrome Plated 316 Stainless Steel

Stator: Buna, Viton™

Motor: 1/2 hp Inlet: 3/4" Outlet: 3/4"

Bases: Steel and Stainless Steel

Drawings

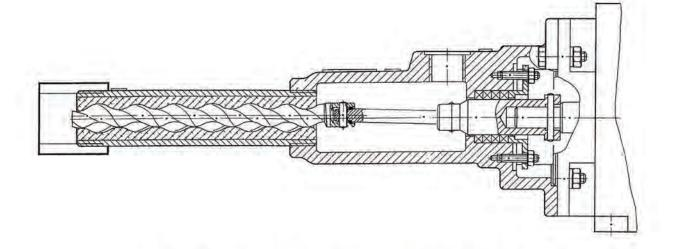
ADBPL 0.40.3



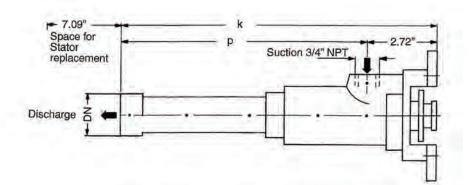
Please Click the Icon



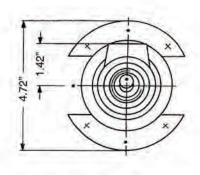
Liberty Process Equipment, Inc. 2525 S Clearbrook Dr. Arlington Heights, IL 60005-4623 P-(847) 640-7867 F-(847) 640-7855 sales@libertyprocess.com



ADBPL 0.40

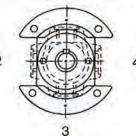


Pump Size	Disch. DN	Pump mm k	A.W. a. Deben was to			Weight Appr. kg lbs.		
0.4	NPT 1/2	259 /	10.20"	190	1	7.48"	2.4	5.3
0.8	NPT 3/4	283 /	11.14"	214	1	8.42"	2.8	6.2
1.5	NPT 1	311 /	12.24"	242	1	9.52"	2.9	6.4



Possible port positions looking from drive end

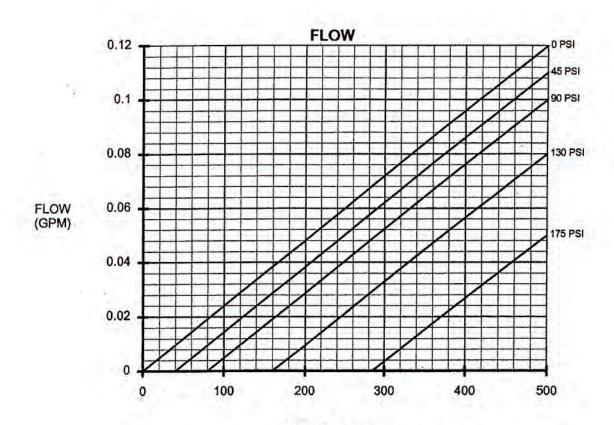
1 = standard



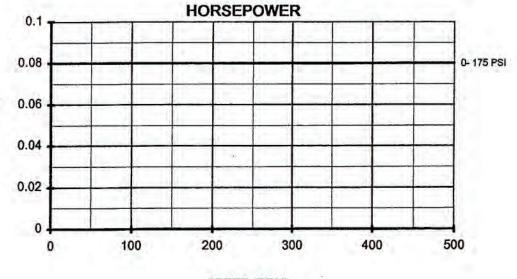
ADBPL 0.40.3

Typical Performance Curve for water at 68 Deg. F.

Size - 0.40 Stage(s) - 3 Starting Torque = 0.4 to 0.9 ft. lb Max Pres. = 175 PSI RPM = 0-500



ABSORBED POWER (HP)





SPEED (RPM)